

8 Megapixel 32" Color Monitor CL-R813

The gold standard in medical imaging

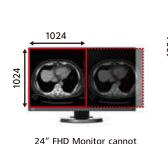




8 Megapixel 32" Color Monitor **CL-R813**


8MP for multi modality diagnosis

The seamless screen with a wide area of 32 inches and a high resolution of 8 megapixels reduces the load of eye movement and provides a comfortable diagnostic imaging environment. Various images such as DR, CT, MRI and pathology can be displayed and it is free to arrange the layout of windows, significantly improving image reading efficiency.



display two CT images

on one screen.



Integrated QA Solution QA Medivisor Agent (Option)

QA Medivisor Agent providing calibration and QA standard testing capabilities through an intuitive and easy to navigate user interface makes it effective to manage day-to-day operation in the radiology department. Simplified calibration scheduling tool QA Medivisor Agent LE is included.

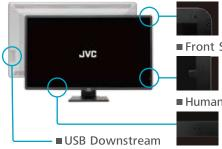


* Optional calibration kit CAL-016 is required for standard QA testing.

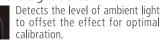
Uniformity Equalizer

Luminance and color uniformity correction system produces stable images across the screen, keeping perfect reproduction even after long-term use.

Built-in sensor



Ambient Light Sensor



Front Sensor

Stabilizes luminance for consistent image quality.

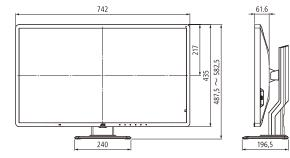
Human Presence Sensor

Automatically switching to power save mode when sensor does not detect human presence.

Specifications

speen	ications	
Model Name		CL-R813
LCD Panel	Technology	32" color TFT IPS technology
	Display Area	708.48 mm × 398.52 mm
	Pixel Pitch	0.1845 mm × 0.1845 mm
	Maximum Luminance	500 cd/m ² (typ.) 280 cd/m ² (calibrated)
	Contrast Ratio	1000 : 1 (typ.)
	Viewing Angle	178° vertical and horizontal
Visual Performance	Native Resolution	3840 × 2160
	Display Colors	16.77 million colors 1.07 billion colors with DisplayPort and 10-bit viewer
Interface	Input Signal	DVI-D \times 1 DisplayPort (DisplayPort 1.2) \times 2
	Output Signal	DisplayPort (DisplayPort 1.2) × 1
	Plug and Play	DDC2B compliant
Input Power Supply		100 V - 240 V 50 / 60 Hz
Features	Calibration Control	Luminance, Gamma, Color temperature, Capable of storing 3 sets of LUT (Optional Calibration Kit is required)
	OSD Information Display	Model name, Serial No., Total operating time
	USB Hub	USB Rev.2 compliant, Self-powered USB upstream connector (×1), USB downstream connector (×3)
	Other Features	Uniformity Equalizer, LED indicator, Advanced power management, Human Presence Sensor, Luminance stabilization, Multiple LUT
Approvals		ANSI/AAMI ES60601-1 (2005) + A1 (2012), CAN/CSA-C22.2 No. 60601-1 (2014), CE (EN60601-1, EN60601-1-2), FCC Part15 subpart B Class B, ICES-003-B, VCCI-B, FDA510(k), J-Moss, RoHS, RCM
Physical Characteristics	Dimensions (W × H × D)	742 mm × 487.5 ~ 582.5 mm × 196.5 mm
	Weight	approx. 10 kg
	Tilt Stand	Tilt, Swivel
	Mount	VESA standard (100 mm × 100 mm)
Accessories		Power cord, DVI cable, DisplayPort cable, USB cable, Instruction manual, Software (QA Medivisor Agent LE)

Dimensions (mm)



Options Calibration Kit CAL-016

- OA and calibration software [QA Medivisor Agent]
- Calibration sensor



• "JVC" is a brand of medical and industrial monitors manufactured and sold by JVCKENWOOD Corporation. • Company names and product names are the registered trademarks of the respective companies. • Product specifications and appearance are subject to change without notice. • Colors in photographs may differ from actual colors due to the printing process. Images on screens are simulated.



 Please read the user's manual for safe and proper use. • Do not expose the product to dust, moisture, steam, or oily smoke. It could cause fire, electric shock, or a failure

Healthcare Business Division JVCKENWOOD Corporation 3-12, Moriya-cho, Kanagawa-ku, Yokohama-shi, Kanagawa, 221-0022, JAPAN TEL: +81-45-450-1908 FAX:+81-45-450-1926 Email : MEDICAL-DISPLAY.J_JKC@jvckenwood.com



	Please contact our distributor below with inquiries and orders.
e.	
ebsite	
Ē.	
com/	